RESOURCE RFB® SERIES FLOOR BOXES

Floor Boxes with Rectangular Activations

FloorPort[™] Series Flanged Cover Plates Ordering Information

FloorPort Part Number Configurator

<u>FP</u>	<u>B</u>	<u>TC</u>	NK		NA
FloorPort Cover	Blank Top Cutout Top Furniture Feed	Tile (Flangeless) = T Tile/Carpet = TC (Flanged)	Nickel Brass Black Bronze Gray Brushed Aluminur	= NK = BS = BK = BZ = GY	North American Made = NA (Optional)

Cutout Cover Assem	bly	Blank Cover Assembly		
7 3/4" (197mm) 6 1/2" (165mm)	PART NUMBERS: FPCTCBK (Black) FPCTCBZ (Bronze) FPCTCBS (Brass) FPCTCNK (Nickel) FPCTCGY (Gray) FPCTCAL (Brushed Aluminum)	7 3/4" (197mm) 6 1/2" (165mm)	PART NUMBERS: FPBTCBK (Black) FPBTCBZ (Bronze) FPBTCBS (Brass) FPBTCNK (Nickel) FPBTCGY (Gray) FPBTCAL (Brushed Aluminum)	

Flanged cover for use in tile or carpet installation. Die-cast aluminum assembly. Insert in lid allows for carpet or tile cutouts to match finished.

Flanged cover for use in tile or carpet installation. Die-cast

aluminum assembly. Insert in lid allows for carpet or tile

Flanged cover for use in tile or carpet installation. Die-cast aluminum assembly. Lid area is flush with the finished floor, no cutouts provided.

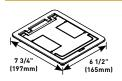
North American Made FloorPort[™] Series Flanged Cover Plates Ordering Information



Flanged cover for use in tile or carpet installation. Die-cast aluminum assembly. Provided with one 1" trade size screw plug for power or communication type cabling and one combination 1 1/4" and 2" trade size screw plug for communication type cabling. Allows for feeding both power and communication cabling.

Blank Cover Assembly

cutouts to match finished floor.



PART NUMBERS: FPBTCBK-NA (Black) FPBTCBZ-NA (Bronze) FPBTCBS-NA (Brass) FPBTCNK-NA (Nickel) FPBTCGY-NA (Gray)

Flanged cover for use in tile or carpet installation. Die-cast aluminum assembly. Lid area is flush with the finished floor, no cutouts provided.

FP-CTR Bare Concrete and Terrazzo Ring



Nonmetallic ring for use on bare polished concrete and terrazzo floor applications.

NOTE: FP-CTR is designed to work with flanged covers only.

Load Capacities for FloorPort[™] Cover Assemblies

· · · · · · · · · · · · · · · · · · ·	
CATALOG NUMBERS	MAXIMUM LOAD IN POUNDS
FPCTC	1000
FPBTC	750
FPFFT	1000
FPBT	750
FPCT	1000
FPFF	1000

NOTE: Load applied through a 2" (51mm) mandrel in center of service fitting. Loads above are static loads only and do not pertain to rolling loads.

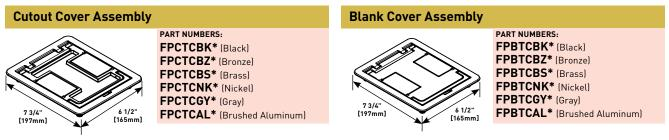
CAF3 COMPACT FLOOR BOXES

FloorPort[™] Part Number Configurator

FloorPort	Part	Number	Configurator
1 10011 01 1	1 41 4	Number	oomiguiutoi

FP	<u>B</u>		<u>TC</u>		NK		NA
FloorPort Cover	Blank Top Cutout Top	= B = C	Tile/Carpet	= TC	Nickel Brass Black Bronze Gray Brushed Aluminur	= NK = BS = BK = BZ = GY m = AL	North American Made = NA (Optional)

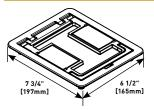
FloorPort[™] Series Flanged Cover Assemblies Ordering Information



Flanged cover for use in tile or carpet installation. Die-cast aluminum assembly available in Black (BK), Bronze (BZ), Brass (BS), Nickel (NK), Gray (GY), or Brushed Aluminum (AL). Insert in lid allows for carpet or tile cutouts to match finished floor. Flanged cover for use in tile or carpet installation. Die-cast aluminum assembly available in Black (BK), Bronze (BZ), Brass (BS), Nickel (NK), Gray (GY), or Brushed Aluminum (AL). Lid area is flush with the finished floor, no cutouts provided.

North American Made FloorPort[™] Series Flanged Cover Assemblies Ordering Information

Cutout Cover Assembly



PART NUMBERS: FPCTCBK-NA* (Black) FPCTCBZ-NA* (Bronze) FPCTCBS-NA* (Brass) FPCTCNK-NA* (Nickel) FPCTCGY-NA* (Gray)

Flanged cover for use in tile or carpet installation. Die-cast aluminum assembly available in Black (BK), Bronze (BZ), Brass (BS), Nickel (NK), or Gray (GY). Insert in lid allows for carpet or tile cutouts to match finished floor.

* Add suffix "TR" to the end of the part number to indicate tamper-resistant cover assembly. Tamper-resistant versions are secured with a single tamper-resistant screw.

Load Capacities for FloorPort Cover Assemblies

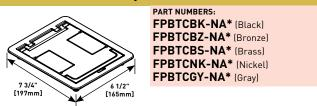
CATALOG NUMBERS	MAXIMUM LOAD IN POUNDS
FPCTC	1000
FPBTC	750

NOTE: Load applied through a 2" [51mm] mandrel in center of service fitting. Loads above are static loads only and do not pertain to rolling loads.

158 NOTE: UL Listed for wood, tile and carpet covered concrete floors.

WWW.LEGRAND.US/WIREMOLD

Blank Cover Assembly



Flanged cover for use in tile or carpet installation. Die-cast aluminum assembly available in Black (BK), Bronze (BZ), Brass (BS), Nickel (NK), or Gray (GY). Lid area is flush with the finished floor, no cutouts provided.

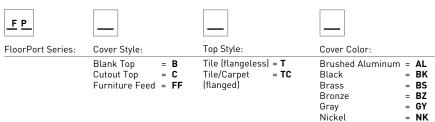
NOTE: Pricing varies depending on country of origin. Consult your local sales representative for more information.

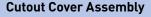
FLOORPORT[™] SERVICE FITTINGS

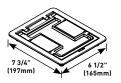
Compatible with Walkercell

FloorPort[™] Series Flanged Cover Plates Ordering Information

Floorport Part Number Configurator



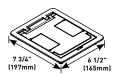




PART NUMBERS: FPCTCBK (Black), FPCTCBZ (Bronze) FPCTCBS (Brass), FPCTCNK (Nickel) FPCTCGY (Gray) FPCTCAL (Brushed Aluminum)

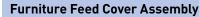
Flanged cover for use in tile or carpet installation. Die-cast aluminum assembly. Insert in lid allows for carpet or tile cutouts to match finished.

Blank Cover Assembly



PART NUMBERS: FPBTCBK (Black), FPBTCBZ (Bronze) FPBTCBS (Brass), FPBTCNK (Nickel) FPBTCGY (Gray) FPBTCAL (Brushed Aluminum)

Flanged cover for use in tile or carpet installation. Die-cast aluminum assembly. Lid area is flush with the finished floor, no cutouts provided.





PART NUMBERS: FPFFTCBK (Black) FPFFTCBZ (Bronze) FPFFTCBS (Brass) FPFFTCNK (Nickel) FPFFTCGY (Gray) FPFFTCAL (Brushed Aluminum)

Flanged cover for use in tile or carpet installation. Die-cast aluminum assembly. Provided with one 1" trade size screw plug for power or communication type cabling and one combination 1 1/4" and 2" trade size screw plug for communication type cabling. Allows for feeding both power and communication cabling.

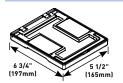
FP-CTR Bare Concrete and Terrazzo Ring



Nonmetallic ring for use on bare polished concrete and terrazzo floor applications.

FloorPort[™] Series Flangeless Cover Assemblies Ordering Information

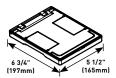
Cutout Cover Assembly



PART NUMBERS: FPCTBK (Black), FPCTBZ (Bronze) FPCTBS (Brass), FPCTNK (Nickel) FPCTGY (Gray) FPCTAL (Brushed Aluminum)

Flangeless cover for use in tile or carpet installations. Die-cast aluminum assembly. Insert in lid allows for carpet or tile cutouts to match finished floor.

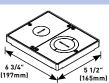
Blank Cover Assembly



PART NUMBERS: FPBTBK (Black), FPBTBZ (Bronze) FPBTBS (Brass), FPBTNK (Nickel) FPBTGY (Gray) FPBTAL (Brushed Aluminum)

Flangeless cover for use in tile or carpet installation. Die-cast aluminum assembly. Lid area is flush with the finished floor, no cutouts provided.

Furniture Feed Cover Assembly



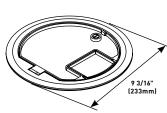
PART NUMBERS: FPFFTBK (Black) FPFFTBZ (Bronze) FPFFTBS (Brass) FPFFTNK (Nickel) FPFFTGY (Gray) FPFFTAL (Brushed Aluminum)

Flangeless cover for use in tile or carpet installation. Die-cast aluminum assembly. Provided with one 1" trade size screw plug for power or communication type cabling and one combination 1 1/4" and 2" trade size screw plug for communication type cabling. Allows for feeding both power and communication cabling.

WALKERFLEX® MODULAR WIRING SYSTEM

Prewired Raised Floor Boxes (continued)

Surface Style Cover Assembly

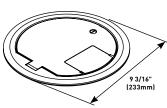


PART NUMBERS: CRFBCTCBK (Black) CRFBCTCGY (Gray) CRFBCTCNK (Nickel) CRFBCTCBS (Brass) CRFBCTCBZ (Bronze)

Available in die cast aluminum with five painted

finishes. Insert areas allow for tile or carpet cutouts to match finished floor.

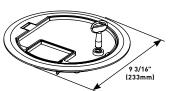
Surface Style Cover Assembly



PART NUMBERS: CRFBBTCBK (Black) CRFBBTCGY (Gray) CRFBBTCNK (Nickel) CRFBBTCBS (Brass) CRFBBTCBZ (Bronze)

Available in die cast aluminum with five painted finishes. No cutouts are provided for floor coverings.

Tamper Resistant Surface Style Cover Assembly

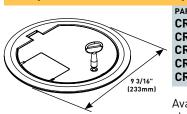


PART NUMBERS: CRFBCTCBKTR (Black) CRFBCTCGYTR (Gray) CRFBCTCNKTR (Nickel) CRFBCTCBSTR (Brass) CRFBCTCBZTR (Bronze)

Available in die cast aluminum with five painted

finishes. Lid has built-in key locking feature for tamper resistance. Insert areas allow for tile or carpet cutouts to match finished floor.

Tamper Resistant Surface Style Cover Assembly

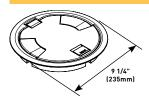


PART NUMBERS: CRFBBTCBKTR (Black) CRFBBTCGYTR (Gray) CRFBBTCNKTR (Nickel) CRFBBTCBSTR (Brass) CRFBBTCBZTR (Bronze)

Available in die cast aluminum with five painted ed. Lid has built-in kev

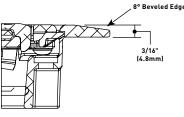
finishes. No cutouts are provided. Lid has built-in key locking feature for tamper resistance.

Surface Style Cover Assembly



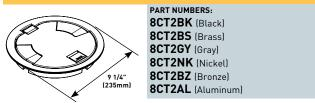
PART NUMBERS: 8CTC2BK (Black) 8CTC2BS (Brass) 8CTC2GY (Gray) 8CTC2NK (Nickel) 8CTC2BZ (Bronze) 8CTC2AL (Aluminum)

Low profile cover designed to attach to the CRFB4 floor box. Each cover is made from die-cast aluminum materials and equipped with a durable hinge which allows the cover to rotate open 180°, two (2) slide egress doors that lock in the open position and auto close around the cables when the covers are closed, an 8° beveled edge that meet ADA guidelines and reduces tripping hazards. These covers are designed to sit on top of the finished floor surfaces such as: carpet, tile, wood, polished concrete and terrazzo.

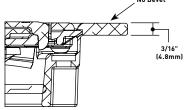


Note: All surface style poke-thru devices come with a transition angle to aid in the change in floor elevation.

Flush Style Cover Assembly



Low profile covers that are designed to attach to the CRFB4 floor box. Each cover is made from die-cast aluminum materials and equipped with a durable hinge which allows the cover to rotate open 180°, two (2) slide egress doors that lock in the open position and auto close around the cables when the covers are closed. These covers are designed to sit flush with the finished floor surfaces such as: carpet, tile and wood.



Note: Includes 8TS Tile Shim.

* Add suffix "TR" to the end of the part number to indicate tamper-resistant cover assembly. Tamper-resistant versions are secured with a single tamper-resistant screw.