## Superstrut<sup>®</sup>

## Pipe Straps, Conduit Clamps and Hangers

# Pre-assembled for easy handling and sorting.

## **Superstrut® Pipe Straps**

Superstrut<sup>®</sup> Pipe Straps are designed to be twist inserted anywhere along the slot side of the channel. Pipes can be placed as closely as pipe couplings permit.

### Some unique features of the straps include:

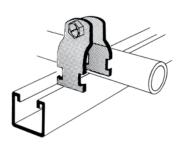
- Bolt head is combination slot and hex head for flexibility of attachment
- Square nut is captivated on the shoulder for easy one-handed tightening
- Straps are interchangeable with 1½" strut for broader application
- Straps are shipped assembled so counting and sorting are easier
- Pipe or conduit sizes are shown on the strap for easy identification
- All Superstrut® Straps are preassembled for easy handling and sorting







## 700 — Superstrut® Straps for EMT



CAT. NO.	EMT Size (in.)	O.D. Size (IN.)	STEEL STRAP THICKNESS	DESIGN LOAD (LBS.)	STD. CTN.
700 3/8-STR	3/8	.577	14 ga.	750	100
700-1/2-STR	1/2	.706	14 ga.	750	100
700-3/4-STR	3/4	.922	14 ga.	750	100
700-1-STR	1	1.163	14 ga.	750	100
700-1-1/4-STR	11/4	1.510	14 ga.	750	50
700-1-1/2-STR	1½	1.740	12 ga.	800	50
700-2-STR	2	2.197	12 ga.	800	50
Standard Finish — GoldGalv®					

## 701 — Superstrut® Straps for O.D. Tubing



CAT. NO.	TUBING O.D. (IN.)	STEEL STRAP THICKNESS	DESIGN LOAD (LBS.)	STD. CTN	
701-1/4	1/4	14 ga.	750	100	
701-3/8	3/8	14 ga.	750	100	
701-1/2-STR	1/2	14 ga.	750	100	
701-5/8	5/8	14 ga.	750	100	
701-3/4	3/4	14 ga.	750	100	
701-7/8	7/8	14 ga.	750	100	
701-1-STR	1	14 ga.	750	50	
701-1-1/8	11/8	14 ga.	1,000	100	
701-1-1/4	11/4	14 ga.	1,000	25	
701-1-3/8	1%	14 ga.	1,000	100	
701-1-1/2	1½	14 ga.	1,000	25	
701-1-5/8	15/8	14 ga.	1,000	100	
701-1-3/4	13/4	12 ga.	1,000	25	
701-1-7/8	17/8	12 ga.	1,000	50	
701-2	2	12 ga.	1,000	50	
701-2-1/8	21/8	12 ga.	1,300	50	
701-2-1/4	21/4	12 ga.	1,300	25	
701-2-3/8	23/8	12 ga.	1,300	25	
701-2-1/2	2½	12 ga.	1,300	25	
701-2-5/8	25/8	12 ga.	1,300	50	
(continued on following page)					

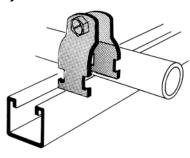
www.tnb.com

(F)

# Superstrut<sup>®</sup>

## Pipe Straps, Conduit Clamps and Hangers

# **701** — Superstrut® Straps for O.D. Tubing *(continued)*



				_
CAT. NO.	TUBING O.D. (IN.)	STEEL STRAP THICKNESS	DESIGN LOAD (LBS.)	STD. CTN
701-2-3/4	23/4	12 ga.	1,300	25
701-2-7/8	21//8	12 ga.	1,300	25
701-3	3	12 ga.	1,300	25
701-3-1/8	31/8	12 ga.	1,300	25
701-3-1/4	31/4	12 ga.	1,300	25
701-3-3/8	3%	12 ga.	1,300	25
701-3-1/2	3½	12 ga.	1,300	25
701-3-5/8	35/8	11 ga.	1,650	25
701-3-3/4	33/4	11 ga.	1,650	25
701-3-7/8	31/8	11 ga.	1,650	25
701-4	4	11 ga.	1,650	25
701-4-1/8	41/8	11 ga.	1,650	25
701-4-1/4	41/4	11 ga.	1,650	25
701-4-3/8	43/8	11 ga.	1,650	25
701-4-1/2	41/2	11 ga.	1,650	10
701-4-5/8	45/8	11 ga.	1,650	10
701-4-3/4	43/4	11 ga.	1,650	10
701-4-7/8	47/8	11 ga.	1,650	10
701-5	5	11 ga.	1,650	25
701-5-1/8	51//8	11 ga.	1,650	10
701-5-1/4	51/4	11 ga.	1,650	10
701-5-3/8	5%	11 ga.	1,650	10
701-5-1/2	5½	11 ga.	1,650	10
701-5-5/8	5%	10 ga.	1,650	10
701-5-3/4	53/4	10 ga.	1,650	10
701-5-7/8	5%	10 ga.	1,650	10
701-6	6	10 ga.	1,650	10
701-6-1/8	61//8	10 ga.	1,650	10
701-6-1/4	61/4	10 ga.	1,650	10
701-6-3/8	63//8	10 ga.	1,650	10
701-6-1/2	6½	10 ga.	1,650	10
701-6-5/8	65//8	10 ga.	1,650	10
701-6-3/4	6¾	10 ga.	1,650	10
701-6-7/8	61/8	10 ga.	1,650	10
701-8	8	10 ga.	1,650	10

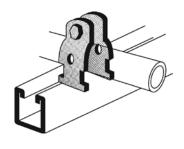
## 702 — Superstrut $^{\circ}$ Straps for Rigid Conduit, IMC and Pipe

• For Rigid or IMC Conduit, Pipe and Electric Metal Tubing (EMT)

CAT. NO.	RIGID CONDUIT OR PIPE SIZE (IN.)	O.D. Size (IN.)	STEEL STRAP THICKNESS	DESIGN LOAD (LBS.)	STD. CTN.
702-3/8	3/8	.675	14 ga.	750	100
702-1/2	1/2	.840	14 ga.	750	100
702-3/4	3/4	1.050	14 ga.	750	100
702-1	1	1.315	14 ga.	750	100
702-1-1/4	11/4	1.660	14 ga.	800	50
702-1-1/2	11/2	1.900	12 ga.	800	50
702-2-STR	2	2.375	12 ga.	800	50
702-2-1/2	21/2	2.875	12 ga.	1,000	50
702-3	3	3.500	12 ga.	1,650	50
702-3-1/2	31/2	4.000	11 ga.	1,650	25
702-4	4	4.500	11 ga.	1,650	25
702-4-1/2	41/2	5.000	11 ga.	1,650	25
702-5	5	5.563	11 ga.	1,650	25
702-6	6	6.625	11 ga.	1,650	10
702-8	8	8.625	11 ga.	1,650	10
702-10	10	10.750	10 ga.	1,650	25
702-12	12	12.750	10 ga.	1,650	25
01 - 1 - 1 - 1 - 1	. 0.110.1.0.1		0.1	. 1 . 11 50 . (6	

 $\textit{Standard Finish} - \textit{GoldGalv}^{\circledcirc} \textit{ brand. For Electro-Galvanized (Silver), add EG suffix.}$ 

## 703 — Universal Clamp



CAT. NO.	PIPE O.D. (IN.)	STEEL STRAP THICKNESS	DESIGN LOAD (LBS.)	STD. CTN.
703-1/2	.706–.840	16 ga.	400	100
703-3/4	.932-1.050	14 ga.	550	100
703 1	1.163-1.315	14 ga.	550	100
703-1-1/4	1.508-1.660	14 ga.	800	50
703-1-1/2	1.738-1.900	14 ga.	800	50
703-2	2.195-2.375	14 ga.	800	50

Standard Finish - GoldGalv®



# Superstrut<sup>®</sup>

## **Overview**

## Finishes (continued)

#### **GoldGalv®**

The standard GoldGalv® finish is made up of a multi-step electrogalvanizing and zinc trivalent chromium process. The trivalent chromium finish is applied over the zinc, producing a chemically bonded non-porous barrier for protection from moisture and air. The .5 mil electro-plated zinc and gold trivalent chromium finish provides all of the features and protection of hexavalent chromium without the use of the chemical.

#### SilverGalv® (Suffix EG)

Often referred to as "zinc plated" or "electroplated zinc," the steel and .5 mils of zinc are bonded by an electrolysis process. This is the identical process used in the Superstrut Goldgalv® finish without the numerous benefits of the gold-colored trivalent chromium conversion coat (see GoldGalv® finish for more information). Electrogalvanizing is most commonly applied to small fittings, hardware and threaded products.

#### **Green or White Urethane Powder Coated (Suffix GR or WH)**

Urethane powder resins are applied electrostatically to the steel after fabrication. Once the material is completely covered with the powder-form urethane, it proceeds through a 400° baking process for ten minutes, creating a chemical bond. This results in a minimum of 1.5 mil thickness of urethane coating, providing excellent resistance to chipping or peeling.

#### **Pregalvanized (Suffix PG)**

A zinc coating is applied by hot-dipping the steel coil at the mill prior to fabrication. Once the material is worked by roll-forming, cutting or punching, minimal protection is provided for raw edges. This weakness is typical with precoated material and affects the channel section around holes, extreme ends and the edges of the "U" shape lips. Superstrut pregalvanized material is in conformance with ASTM A-525/G-90 specification standards, representing 0.90 ounces of zinc per square foot of steel. This finish is often referred to as "hot-dipped mill galvanized" or "mill galvanized."

## **Hot-Dipped Galvanized (Suffix HDG)**

The material is zinc coated after fabrication, providing total product protection on all surfaces. The fabricated channel or fitting is suspended and then dipped into tanks of hot zinc for a prolonged period, creating a coherent bond. The result is superior corrosion resistance as compared to pregalvanized material. Hot-dipped galvanizing is not recommended for threaded products, because the thickness of the zinc coating will often disrupt the threads. Superstrut hot-dipped galvanized is in conformance with ASTM Specifications A-123 (formerly A-386) and A-153. Superstrut channels maintain a minimum 1.5 ounces of zinc per square foot of steel or 2.5 mils (ASTM A-123, Thickness Grade 65). This finish is also referred to as "hot-dipped galvanized after fabrication."

## **PVC Coated (Suffix PVC)**

A polyvinyl chloride (PVC) plastic coating is fused to the channel, fitting or accessory after fabrication by immersing the part in fluidized PVC tanks. The fused-melt mixed powder PVC coating thickness is 15 mils (.015") plus or minus five mils. PVC material is a thermoplastic and will soften in high temperature. An inherent weakness with PVC coatings occurs when field alterations are applied, such as cutting or drilling. These acts disrupt the sealed PVC product and warrant field touch-up. Thomas & Betts cannot be held responsible for field-altered PVC coated products.

#### Copper Plated ("T" inserted as the second digit of the part number; Example: CTL-710-2)

Plain steel proceeds through a series of rinse tanks to clean the material surface. Once cleaned, the fabricated part is etched by dipping into an acid pickle bath to prepare the surface for adhesion. Copper is electrically applied by submerging in a copper bath. To seal the finish, the product continues to a sealer tank and is then dried by forced hot air.

## Black (Suffix B)

A black finish is raw steel with only a light oil finish as supplied by the steel manufacturer. There is no protection against red rust.

### Stainless Steel (Suffix SS)

Superstrut channel is supplied in type 304 stainless steel when required. Type 316 stainless steel may be available upon request.


### Aluminum (Suffix AL)

Superstrut channel and hardware are available in aluminum.

Warning: Load tables, charts and design criteria provided in this catalog are intended as guides only. Selection of proper product, installation intervals, erection and placement are the responsibility of the user.

Superstrut® products are intended to be used for the support and bracing of fixtures, cable, pipe and conduit. Improper use or installation may result in injury to persons or damage of property.

Material and finish specifications are subject to change without notice.





**United States** 

Tel: 901 252 8000

Fax: 901.252.1354

800.816.7809