

Energy Management COMMERCIAL

SENSING CONTROL | Line Voltage Ceiling Mount

Provolt™ Self-Contained Sensors — Daylight Harvesting Capable Models

The Leviton Provolt[™] Series of Occupancy Sensors features self-contained line-voltage occupancy sensors and photocells in one unit. The integrated design alleviates the need for separate power pack, occupancy sensor and photocell wiring, making it a low-cost and efficient energy management solution for new construction and retrofits. For true Daylight Harvesting applications, integrated photocells provide consistent Daylight Design Levels by actively switching the connected load(s) ON and OFF in response to available natural light to maximize energy savings. The Provolt[™] Series also includes a line of vacancy sensors that feature self-contained line-voltage vacancy sensing technology.

Features and Benefits

- Includes occupancy sensing, daylight harvesting, and manual-ON/auto-OFF override control in a single unit
- Provides additional energy savings with true daylight harvesting capabilities
 - Occupancy sensor models include an angled light pipe and flat light pipe for open loop and closed loop daylight harvesting applications
 - Auto-Calibration photocell intelligently measures light levels to determine optimal daylight design levels for closed loop applications
- Switching Control of LED drivers
- Models include single or dual relay
- Dual relay modes include: auto-ON/auto-OFF, manual ON/auto-OFF, auto-ON/manual-ON, fan control, stairwell control, step dimming — alternating daylighting levels, step dimming — load 1 primary
- Auto-adapting time delay and sensitivity are continually adjusted to room occupancy pattern
- Output short circuit protection protection against low voltage wiring errors
- BMS input/emergency override
- Industry-exclusive self-configuring local manual switch input supports momentary and maintained switches no special control stations required

- Industry-exclusive "fail-safe" circuitry assures lights ON to meet life safety requirements
- Industry-exclusive High Inrush Stability (H.I.S.) technology for unmatched durability and service
- Mechanically held 10A latching relay provides dependability and robust performance for all load types
- Zero-crossing circuitry for extended life of the relay
- Simplified commissioning
- Visual LED status indicators
- Easily replaceable lenses are color-coded for contractors and end-users to identify from the ground:
- Integrated photocell tested to less than 1fc accuracy
- Tested to exceed 2 million switching cycles under standard loads
- Passed rigorous NEMA 410 testing for electronic ballast rating
- Meets energy code requirements for CA Title 24 2013, UL 773A (Occupancy Standard), UL 924 (Emergency Equipment), cUL Listed, CE, NOM Certified, RoHS, and NY LLC48 Compliant

Provoit " Self-Contained Celling Mount Occupancy Sensors — Daylight Harvesting Capable (1) (1)						
Description	Cat. No.	Coverage	Color	Input Voltage, Rating		
Provolt™ Line Voltage Ceiling Mount PIR	ODC04-IDW	450SF	W	120V, 50/60Hz		
Occupancy Sensor w/Integrated Photocell,				8A, Electronic Ballast,		
High-Density Lens installed,				800W/VA, Tungsten Ballast,		
Mid-Range Lens included				1/4 HP Motor		
Provolt™ Line Voltage Ceiling Mount PIR	ODC15-IDW	1500SF	W	230V, 50Hz		
Occupancy Sensor w/Integrated Photocell,				6A/6AX, Electronic Ballast,		
Extended Range Lens installed,				Magnetic Ballast, 1200W/VA,		
Mid-Range Lens included				1/3 HP Motor		
Provolt™ Line Voltage Ceiling Mount U/S	ODC05-UDW	500SF	W	120V, 50/60Hz		
Occupancy Sensor w/Integrated Photocell,				8A Electronic Ballast,		
Extended Range Lens installed				800W/VA, Tungsten Ballast,		
				Mid-Range Lens included, 1/4 HP Motor		
Provolt™ Line Voltage Ceiling Mount U/S	ODC10-UDW	1000SF	W	230V, 50Hz		
Occupancy Sensor w/Integrated Photocell,				6A/6AX, Electronic Ballast, 1200VA,		
Extended Range Lens installed				1/3 HP Motor		
				Continued on payt page		

Continued on next page



Continued from previous page

Provolt™ Self-Contained Sensors — Daylight Harvesting Capable Models

Provolt™ Self-Contained Ceiling Mount Occupancy Sensors — Daylight Harvesting Capable ④ ෯₀					
Description	Cat. No.	Coverage	Color	Input Voltage, Rating	
Provolt™ Line Voltage Ceiling Mount U/S Occupancy Sensor w/ Integrated Photocell, Extended Range Lens installed	ODC20-UDW	2000SF	W	277V, 50/60Hz 5A, Electronic Ballast, 1200W/VA, Tungsten Ballast,	
Provolt™ Line Voltage Ceiling Mount Multi-Technology Occupancy Sensor w/Integrated Photocell, Extended Range Lens installed	ODC05-MDW	500SF		1/3 HP Motor	
Provolt™ Line Voltage Ceiling Mount Multi-Technology Occupancy Sensor w∕Integrated Photocell, Extended Range Lens installed, Mid-Range Lens included	ODC10-MDW	1000SF		6A/6AX, Electronic Ballast, Magnetic Ballast, 1200W/VA, 1/3 HP Motor	
Provolt™ Line Voltage Ceiling Mount Multi-Technology Occupancy Sensor w/Integrated Photocell, Extended Range Lens installed, Mid-Range Lens included	ODC20-MDW	2000SF		277V, 50/60Hz 5A, Electronic Ballast, 1200VA, 1/3 HP Motor	

Description	Cat. No.	Coverage	Color	Input Voltage, Rating
Provolt™ Line Voltage Ceiling Mount PIR Dual Relay Occupancy Sensor w/Integrated Photocell, High-Density Lens installed, Mid-Range Included	02C04-IDW	450SF	W	120V, 50/60Hz 8A, Electronic Ballast, 800W/VA, Tungsten Ballast,
Provolt™ Line Voltage Ceiling Mount PIR Dual Relay Occupancy Sensor w/Integrated Photocell, Extended Range Lens installed, Mid-Range included	O2C15-IDW	1500SF		1/4 HP Motor 230V, 50Hz
Provolt™ Line Voltage Ceiling Mount U/S Dual Relay Occupancy Sensor w/Integrated Photocell, Extended Range Lens installed	02C05-UDW	500SF		6A/6AX, Electronic Ballast, Magnetic Ballast, 1200W/VA, 1/3 HP Motor
Provolt™ Line Voltage Ceiling Mount U/S Dual Relay Occupancy Sensor w/Integrated Photocell, Extended Range Lens installed	02C10-UDW	1000SF		277V, 50/60Hz 5A, Electronic Ballast,
Provolt™ Line Voltage Ceiling Mount U/S Dual Relay Occupancy Sensor w/Integrated Photocell, Extended Range Lens installed	02C20-UDW	2000SF		1200VA, 1/3 HP Motor
Provolt™ Line Voltage Ceiling Mount Multi-Technology Dual Relay Occupancy Sensor w/Integrated Photocell, Extended Range Lens installed	02C05-MDW	500SF		
Provolt™ Line Voltage Ceiling Mount Multi-Technology Dual Relay Occupancy Sensor w/Integrated Photocell, Extended Range Lens installed, Mid-Range included	O2C10-MDW	1000SF		
Provolt™ Line Voltage Ceiling Mount Multi-Technology Dual Relay Occupancy Sensor w/Integrated Photocell, Extended Range Lens installed, Mid-Range included	O2C2O-MDW	2000SF		

LEVITOR



Energy Management COMMERCIAL

SENSING CONTROL | Line Voltage Ceiling Mount

Provolt™ Self-Contained Ceiling Mount Vacancy Sensors ④ 舒					
Description	Cat. No.	Coverage	Color	Input Voltage, Rating	
Provolt™ Line Voltage Ceiling Mount PIR Vacancy Sensor	O3C15-IDW	1500SF	W	 120V, 50/60Hz 8A, Electronic Ballast, 800W/VA, Tungsten Ballast, 1/4 HP Motor 230V, 50Hz 	
Provolt™ Line Voltage Ceiling Mount Multi-Technology Vacancy Sensor	O3C10-MDW	1000SF			
Provolt™ Line Voltage Ceiling Mount Multi-Technology Vacancy Sensor	O3C20-MDW	2000SF		6A/6AX, Electronic Ballast, Magnetic Ballast, 1200W/VA, 1/3 HP Motor	
				277V, 50/60Hz 5A, Electronic Ballast, 1200V 1/3 HP Motor	

Provolt™ Self-Contained Ceiling Mount Vacancy Sensors 側 🏶					
Description	Cat. No.	Coverage	Color	Input Voltage, Rating	
Provolt™ Line Voltage Ceiling Mount PIR Dual Relay Vacancy Sensor	04C15-IDW	1500SF	W	 120V, 50/60Hz 8A, Electronic Ballast, 800W/VA, Tungsten Ballast, 1/4 HP Motor 230V, 50Hz 	
Provolt™ Line Voltage Ceiling Mount Multi-Technology Dual Relay Vacancy Sensor	04C10-MDW	1000SF			
Provolt™ Line Voltage Ceiling Mount Multi-Technology Dual Relay Vacancy Sensor	O4C20-MDW	2000SF		6A/6AX, Electronic Ballast, Magnetic Ballast, 1200W/VA, 1/3 HP Motor	
				277V, 50/60Hz 5A, Electronic Ballast, 1200V 1/3 HP Motor	

ODC20-MDW



ODC20-MDW (top view)



03C20-MDW





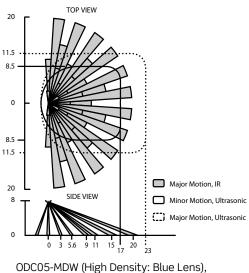
Energy Management

SENSING CONTROL | Line Voltage Ceiling Mount

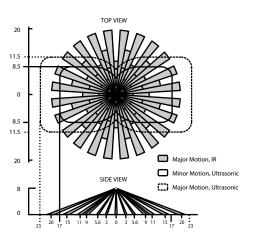
Continued from previous page

Field of View for Provolt[™] Self-Contained Ceiling Mount Sensors

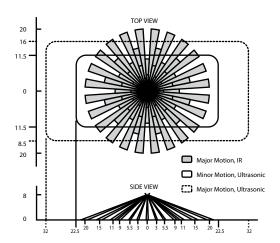
Provolt[™] Series Multi-Technology Sensors (in feet)



02C05-MDW (High Density: Blue Ler

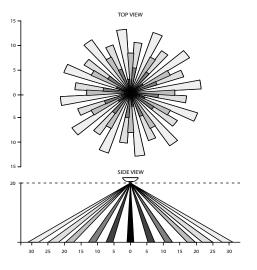


ODC10-MDW, O3C10-MDW, O2C10-MDW (Extended Range: Black Lens), O4C10-MDW



ODC20-MDW, O3C20-MDW, O2C20-MDW, O4C20-MDW

Get a quick, accurate payback analysis on your occupancy sensors investment. Dollars & Sensors® will do for you in minutes what it takes other programs to complete in a week. Stop wasting time and energy and let Leviton's Dollars & Sensors® program do the analysis for you. Go to www.leviton.com/dollarsandsensors for more information.



Multi-Range Lens — Mounting up to 20 feet (Included with all PIR and Multi-Tech Models)

SPOTLIGHT

Dollars & Sensors