SENSING CONTROL | Line Voltage Wall Mount



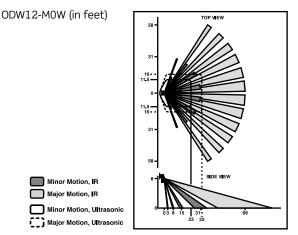
Line Voltage Sensors

| Line Voltage Sensors with OPB15 Power Base Adapter Combos 🛞 🚱 | | | | |
|---|-----------|-------|------------------|------------------------|
| Description | Cat. No. | Color | Coverage | Input Voltage, Rating |
| Line Voltage Wall Mount | ODW12-MDW | W | 1200SF | 15A Incandescent, |
| Multi-Technology Occupancy | | | | Electronic or Magnetic |
| Sensor with Power Base Combo | | | | Fluorescent Ballast. |
| Line Voltage Wall Mount PIR Wide | ODWWV-IDW | | 115°, 2500SF | Motor: 3/4 HP @ 120V |
| View Occupancy Sensor with | | | | |
| Power Base Combo | | | | |
| Line Voltage Wall Mount PIR Wide | ODWHB-IDW | | 55ft., 7ft. side |] |
| View Occupancy Sensor with | | | @ 30ft. high | |
| Power Base Combo | | | | |
| Line Voltage Wall Mount PIR Long | ODWLR-IDW | | 100ft., 110° |] |
| Range Occupancy Sensor with | | | @ 10ft. high | |
| Power Base Combo | | | | |



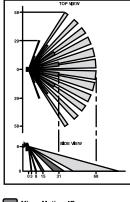
ODW12-MDW

Field of View for Line Voltage Multi-Technology Wall-Mount Occupancy Sensors



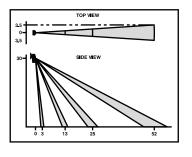
Field of View for Line Voltage Infrared Indoor Wall-Mount Occupancy Sensors

ODWWV Field of View (in feet)



Minor Motion, IR

ODWHB Field of View (in feet)



ODWLR Field of View (in feet)

